Plattsburg Public School Learning from Home Literacy

KC Limes





Friday 13th August 2021



Comprehension


Look at the picture. Circle the right answer for each of the questions.



<u>Grammar</u>

Read the sentences below and circle the noun in each sentence.

A noun is a person, place, thing or idea.




Phonics

Change the beginning sounds on the following words to make a new word. For example: $\underline{t}ab > \underline{c}ab$


set 1	change to	write the new word
Sad	change to	write the new word
Set 1	change to	write the new word

Change the middle sounds on the following words to make a new word. Example: top > tip



Find and Write the 'st' Words

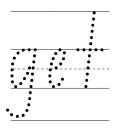
Write the words and then colour the ones with a 'st' sound in them.

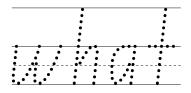


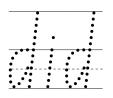


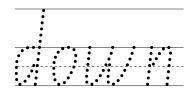
Sight Words


Trace the following sight words and write the word on the line. Write a sentence with one of your sight words.











Arrange these words into a full sentence.


has apples. The red tree







Monday 16th August 2021



Comprehension

Look at the picture.


Circle the right answer for each of the questions.



<u>Grammar</u>

Read the sentences below and circle the noun in each sentence.


A noun is a person, place, thing or idea.



Phonics

Change the beginning sounds on the following words to make a new word.

For example: <u>m</u>an > <u>c</u>an

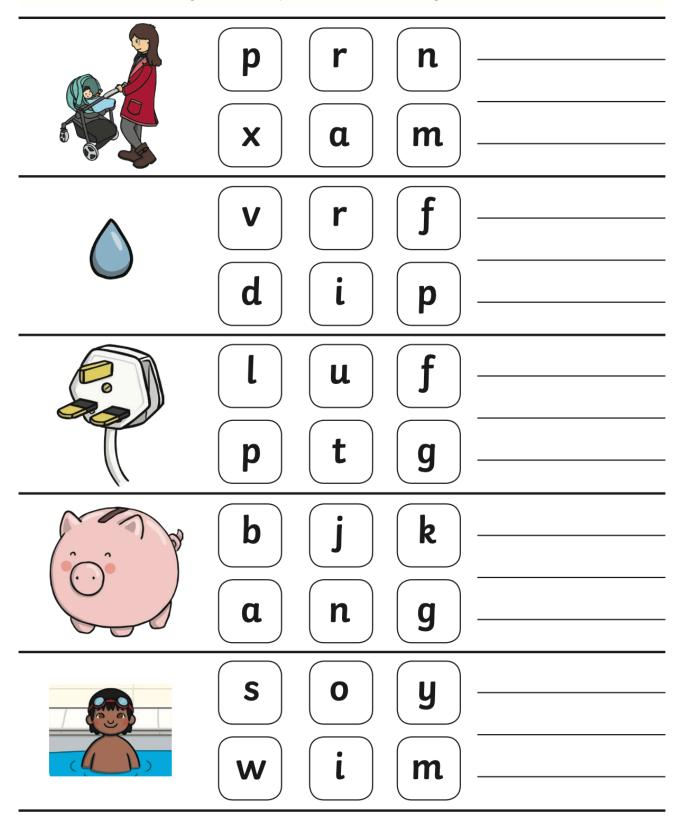


Change the middle sounds on the following words to make a new word. Example: tax > tux

Set 1	change to	write the new word
Set 1	change to	write the new word
Set 1	change to	write the new word

CVCC and CCVC Spelling Maze

Draw lines between the right letters to spell out the word! Write your word on the lines at the end!

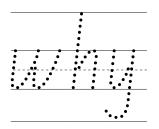







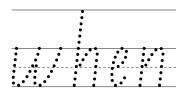
Sight Words

Trace the following sight words and write the word on the line. Write a sentence with one of your sight words.

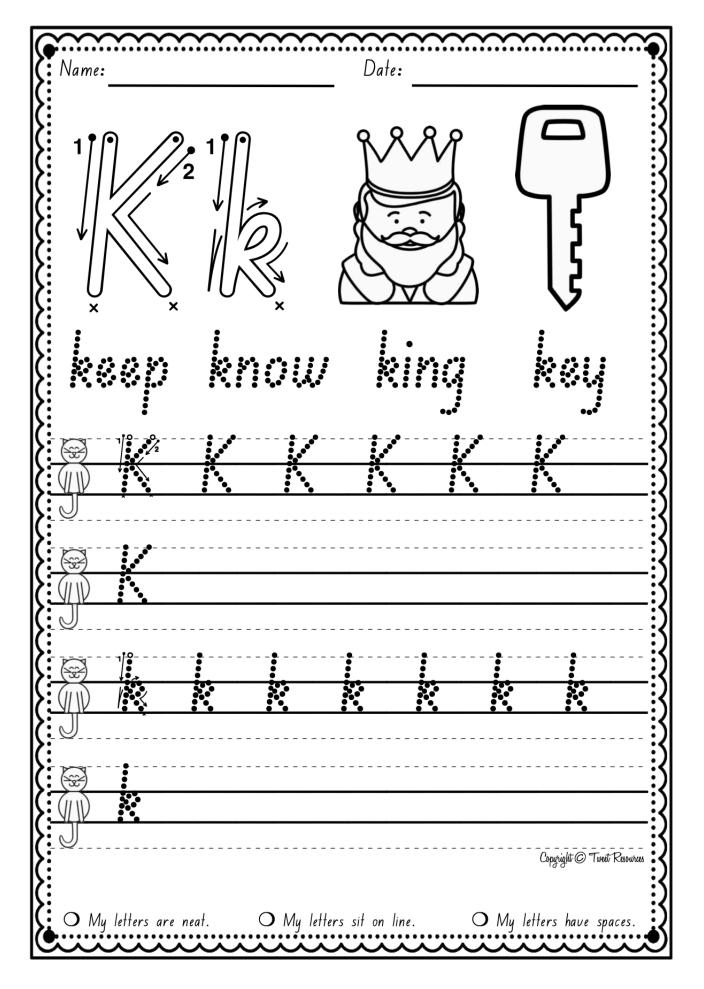








<u>Writing</u>



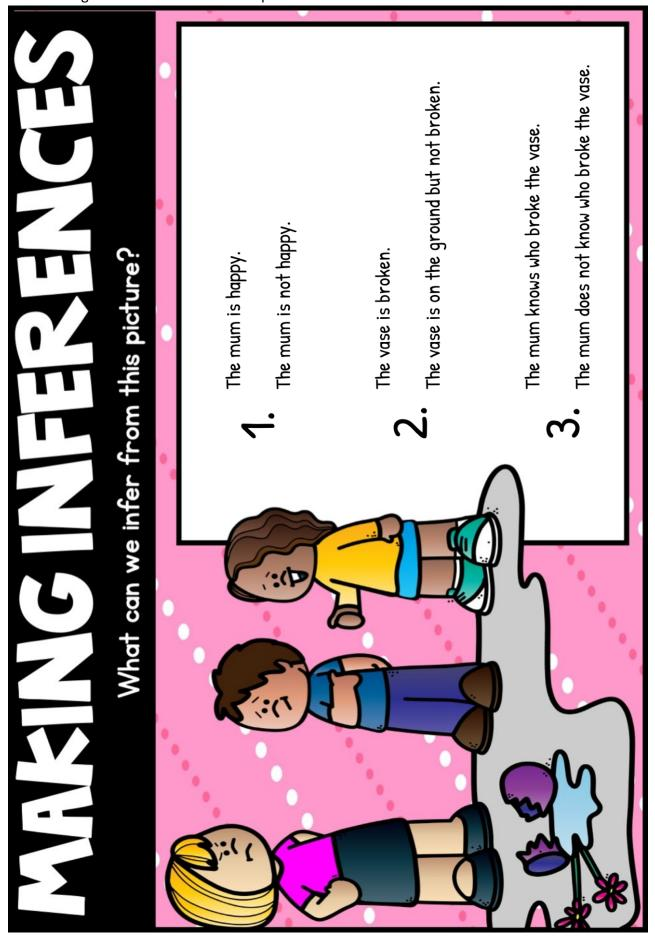


Tuesday 17th August 2021



Comprehension


Look at the picture. Circle the right answer for each of the questions.



<u>Grammar</u>

Read the sentences below and circle the noun in each sentence.

A noun is a person, place, thing or idea.

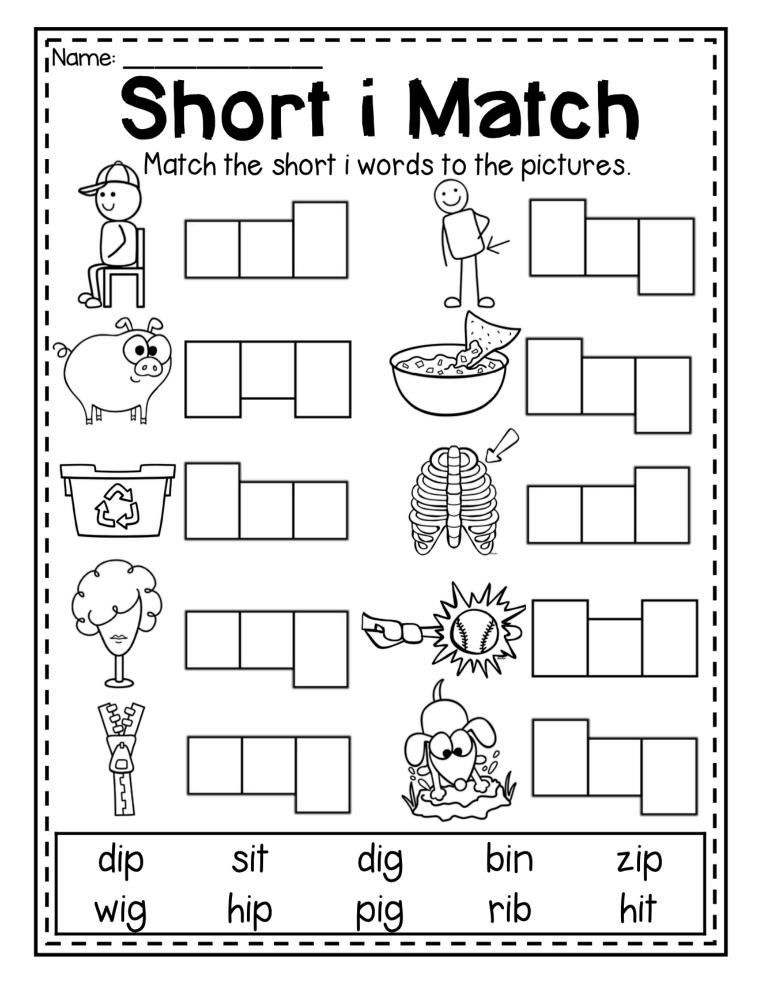



Is it a person, place, thing or idea?

Is it a person, place, thing or idea?

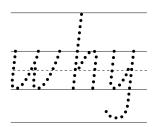
Is it a person, place, thing or idea?

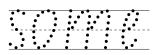
Phonics

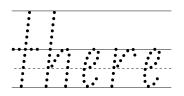


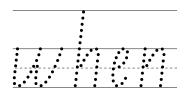


Sight Words Trace the following sight words and write the word on the line.











<u>Writing</u>





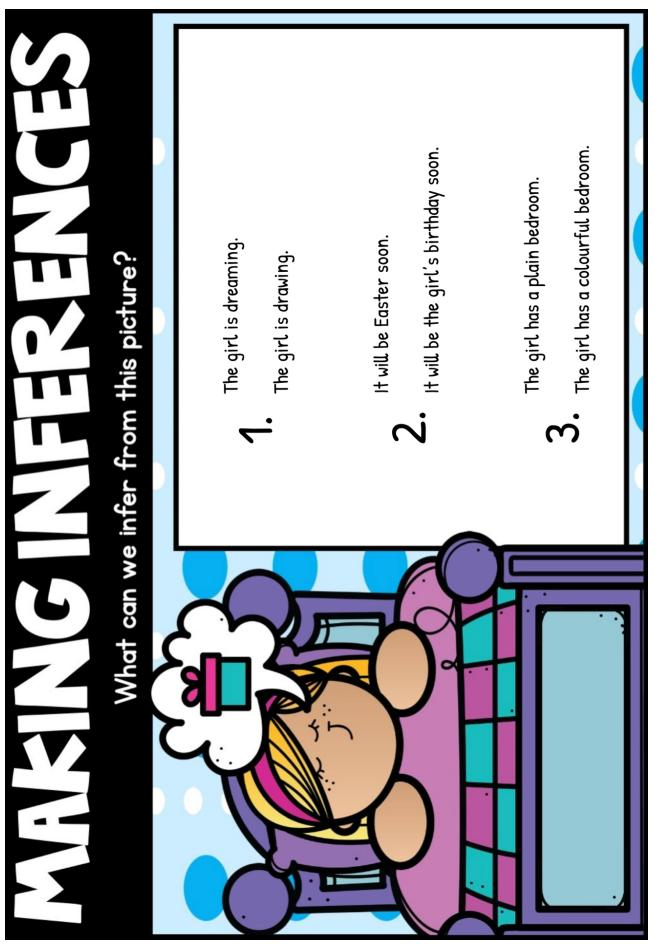
Wednesday 18th August 2021



Comprehension


Look at the picture.

Circle the right answer for each of the questions.



<u>Grammar</u>

Read the sentences below and circle the noun in each sentence. A noun is a person, place, thing or idea.



<u>Phonics</u>

Change the beginning sounds on the following words to make a new word.

For example: $\underline{f}ed > \underline{b}ed$

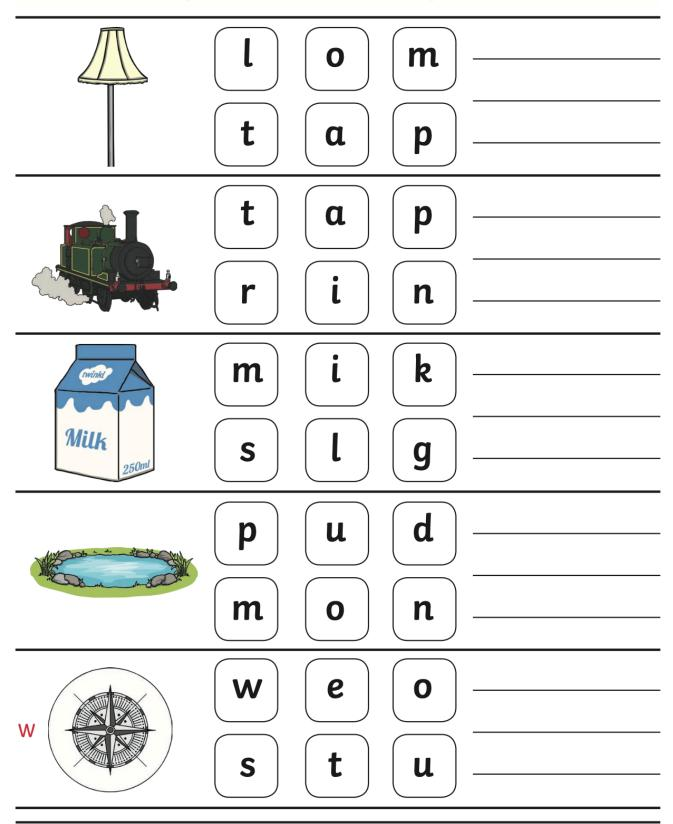
Set 2	change to	write the new word
set 2 pen	change to	write the new word
set2	change to	write the new word

Change the final sounds on the following words to make a new word. Example: men > met

Set 2 men	change to	write the new word
set 2	change to	write the new word
Set 2 bob	change to	write the new word

CVCC and CCVC Spelling Maze

Draw lines between the right letters to spell out the word! Write your word on the lines at the end!





twinkl

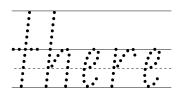
visit twinkl.com.au




Sight Words Trace the following sight words and write the word on the line.











<u>Writing</u>





Thursday 19th August 2021



Comprehension

Look at the picture.


Circle the right answer for each of the questions.



<u>Grammar</u>

Read the sentences below and circle the noun in each sentence.

A noun is a person, place, thing or idea.



<u>Phonics</u>

Change the beginning sounds on the following words to make a new word.

For example: <u>let > n</u>et

Set 2	change to	write the new word
set 2	change to	write the new word
set 2	change to	write the new word

Change the middle sounds on the following words to make a new word. Example: rib > rub

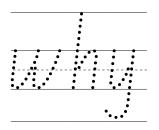
set 2	change to	write the new word
Set 2	change to	write the new word
Set 2	change to	write the new word

Change the final sounds on the following words to make a new word. Example: sit > six


set 2	change to	write the new word
Set 2	change to	write the new word
Set 2 Wet	change to	write the new word


Sight Words

Trace the following sight words and write the word on the line. Write a sentence with one of your sight words.









<u>Writing</u>

Story Settings Description



Key Words


beautiful fantastic lovely green leafy noisy crowded lively fun entertaining busy enjoyable relaxing wonderful pleasant

Can you write some sentences about the picture? You can use some of the words in the box to help you.





Friday 20th August 2021



Comprehension

Look at the picture.

Circle the right answer for each of the questions.

In we infer from this picture?	The girl makes good choices at school.	Z. The girl is wearing a scrunchie in her hair.	The girl has a toy star.
	The girl does not make good choices.	Z. The girl is wearing a bow in her hair.	3. The girl has a star award.
What can we			

<u>Grammar</u>

Read the sentences below and circle the noun in each sentence.

A noun is a person, place, thing or idea.



<u>Phonics</u>

Change the beginning sounds on the following words to make a new word.

For example: <u>p</u>eg > <u>l</u>eg


Set 2	change to	write the new word
set 2	change to	write the new word
set 2	change to	write the new word

Change the middle sounds on the following words to make a new word. Example: ham > him

set 2	change to	write the new word
Set 2	change to	write the new word
set 2	change to	write the new word

Find and Write the 'gr' Words

Write the words and then colour the ones with a 'gr' sound in them.





Sight Words Trace the following sight words and write the word on the line.

